Optimal Point Estimates for Multi-Target States based on Kernel Distances

Marcus Baum, Patrick Ruoff, Dominik Itte, and Uwe D. Hanebeck

Intelligent Sensor-Actuator-Systems Laboratory (ISAS)

Institute for Anthropomatics

Karlsruhe Institute of Technology (KIT), Germany

marcus.baum@kit.edu, ruoff@kit.edu, dominik.itte@student.kit.edu, uwe.hanebeck@ieee.org

Abstract-Almost all multi-target tracking systems have to generate point estimates for the targets, e.g., for displaying the tracks. The novel idea in this paper is to consider point estimates for multi-target states that are optimal according to a kernel distance measure. Because the kernel distance is a metric on point sets and ignores the target labels, shortcomings of Minimum Mean Squared Error (MMSE) estimates for multitarget states can be avoided. We show how the calculation of these point estimates can be casted as an optimization problem and it turns out that it corresponds to the problem of reducing the Probability Hypothesis Density (PHD) function to a Dirac mixture density. Finally, we discuss a generalization of the kernel distance called LCD distance, which does not require to choose a specific kernel width. The presented methods are evaluated in a Multiple-Hypotheses Tracker (MHT) setting with up to ten x_2 . The mean of the density is $[1.5, 1.5]^T$. targets.

I. INTRODUCTION

Multi-target tracking [1] deals with the problem of estimating the kinematic parameters of multiple targets based on noisy measurements while the measurement-to-target association is unknown. A multi-target tracking system usually has to generate point estimates for the target states [2], e.g., for displaying an operator or decision making. Unfortunately, the widely-used global Minimum Mean Squared Error (MMSE) estimate turned out to be unsuitable for multi-target tracking needs as demonstrated in the following example.

Example 1. Consider two one-dimensional targets with state variables $\underline{x}_{k,1}$ and $\underline{x}_{k,2}$, where k denotes the time index. A multi-target tracking algorithm such as the Multiple Hypotheses Tracker (MHT) [3] may maintain a probability density function for the stacked vector $[x_{k,1}, x_{k,2}]^T$, i.e.,

$$p(x_{k,1}, x_{k,2}|\mathcal{Y}_k)$$
,

where \mathcal{Y}_k denotes all available measurements up to time step k. Fig. 1 shows an example for the probability density function, which in this case consists of a Gaussian mixture with two components. This is a typical situation, which arises when two targets are close to each other, because then the target identities get lost. Unfortunately, the mean of the density, i.e., the MMSE estimate, is given by $[1.5, 1.5]^T$, which says both targets are at position 1.5. This so-called Mixed Labelling Problem [4], [5] is a serious problem as the positions of the targets are actually known more precisely, only their identities/labels are not known.

estimates when we are not interested in the target labels; target states, there are algorithms such as the Probability we do only want to know their positions. In this manner, Hypotheses Density (PHD) filter [7] that manage a Probability the coalescence of the trackes can be prevented. Note that Hypothesis Density (PHD) D(x), which is the first-order

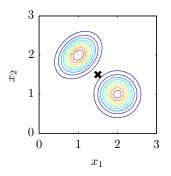


Fig. 1: Example of a joint density for two target states x_1 and

there is a variety of applications in which the target identities themselves are not relevant, e.g. collision avoidance and group target tracking.

II. PROBLEM FORMULATION

We consider the problem of determining point estimates for multi-target states that are represented with a probability density for the stacked single target states or with a Probability Hypothesis Density (PHD) function. We assume the number of targets to be given, e.g., an estimate of the target number is available. Furthermore, we will omit the time index k in the following.

Stacked Single Target States: A wide class of Bayesian multi-target tracking algorithms represent the state as an ordered random vector. $\underline{\chi} = [\underline{x}_1^T, \dots, \underline{x}_N^T]^T$, where $\underline{x}_i \in \mathbb{R}^n$ denotes the state vector of target i (with $1 \leq i \leq N$). The tracking algorithm maintains a probability density function for \underline{x} conditioned on the received data \mathcal{Y}

$$p\left(\underline{\chi}|\mathcal{Y}\right)$$
 . (1)

For instance, a Multiple Hypotheses Tracker (MHT) [3] maintains Gaussian mixture, and particle filters methods [6] are based on a particle approximation. A point estimate is supposed to be optimal in the sense that it minimizes the expectation of risk function, e.g., well-known Minimum Mean-Squared-Error (MMSE) estimate [1] is defined as $\underline{\hat{\chi}}^{\text{MMSE}} := \arg \min_{\underline{\hat{\chi}}} \mathbb{E}\{||\underline{\hat{\chi}} - \underline{\chi}||^2 |\mathcal{Y}\} = \mathbb{E}\{\underline{\chi}|\mathcal{Y}\}.$ *Probability Hypothesis Density (PHD):* Besides multi-

In this work, we consider methods for determining point target tracking algorithms that estimate the stacked single

posterior multi-target moment. For a given number of targets, the PHD can be computed from (1) as follows

$$D(\underline{x}|\mathcal{Y}) = \sum_{i} p(\underline{x}_{i}|\mathcal{Y}) \quad . \tag{2}$$

III. RELATED WORK

In [8], [9], [10], [11] it was suggested to employ Minimum Mean OSPA estimates, where OSPA denotes the Optimal Subpattern Assignment Metric [12]. In [4], [5], Maximum A Posteriori (MAP) estimates were used instead of the MMSE estimate. In [13] it was shown that each symmetric state transformations on multiple target states defines a metric on the set of unlabeled target states. For those metrics, optimal estimates can be computed rather easily by performing probabilistic forward inference. For a PHD that is represented with particles, a point estimate is typically extracted with a clustering algorithm such as k-means or expectation maximization [14], [15]. For PHDs represented with Gaussian mixtures, the means of the Gaussians with the largest weights can serve as point estimates [7].

IV. KERNEL DISTANCE FOR MULTI-TARGET STATES

As pointed out in Section I, MMSE estimates may be unsuitable for multi-target states as the MMSE incorporates the labels. Hence, we are looking for alternative risk functions that do not take the labeling of the targets into account. More precisely, for two multi-target states $\underline{\chi} = [\underline{x}_1^T, \dots, \underline{x}_N^T]^T$ and $\underline{\nu} = [\underline{y}_1^T, \dots, \underline{y}_N^T]^T$, we need a distance function $d(\cdot, \cdot)$, which satisfies

$$d(\underline{\chi}, \underline{\nu}) = d(\underline{\chi}, \underline{\nu}^{\pi})$$
, for all $\pi \in \Pi^N$ (3)

where $\underline{\nu}^{\pi}$ denotes the vector $\underline{\nu}$ with permuted single target states according to the permutation π , i.e., $\underline{\nu}^{\pi}$ $[\underline{y}_{\pi(1)}^{T}, \dots, \underline{y}_{\pi(N)}^{T}]^{T}$.

First, we will employ the kernel distance for constructing such a risk function. As the kernel distance requires to choose a specific kernel width, we will later in Section VIII consider a generalization called *LCD* distance.

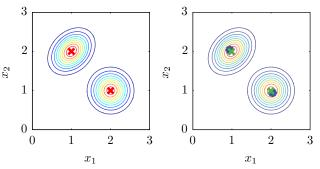
The kernel distance is a widely-used distance measure [16], [17]. For example, in machine learning probability distributions [16] are compared with the kernel distance and in shape analysis [18] the kernel distance is used for point sets, curves or surfaces. One of the main benefits of the kernel distance, besides of its theoretical justification, are its intuitive meaning and low computational complexity. In order to introduce the kernel distance for multi-target states, we start with a more general definition of the kernel distance for distribution functions.

Definition 1 (Kernel Distance). The kernel distance between Remark 3. It is obvious that the kernel distance satisfies the two distributions $f_1(\underline{x})$ and $f_2(\underline{x})$ with $\underline{x} \in \mathbb{R}^n$ is defined as permutation invariance defined in (3).

$$d_{\text{Kernel}}(f_1, f_2)^2 := ||F_1 - F_2||_{L^2}^2 = \int_{\mathbb{R}^n} (F_1(\underline{m}) - F_2(\underline{m}))^2 \, \mathrm{d}\underline{m} \, , \quad (4)$$

where the so-called *kernel density* F_i for $i \in \{1, 2\}$ denotes the density f_i after the convolution with a kernel function $K^b(\cdot, \cdot)$, i.e.,

$$F_i(\underline{m}) := \int_{\mathbb{R}^n} f(\underline{x}) \, K^b(\underline{x} - \underline{m}) \, \mathrm{d}\underline{x} \ . \tag{5}$$



(a) MMOSPA estimate (exponent 2(b) MMKD estimate for kernel width and no cut-off value). 1 (green cross) and 0.5 (blue asterisk).

Fig. 2: Comparison of MMOSPA and MMKD estimate.

Remark 1. In this work, we only consider an isotropic (unnormalized) Gaussian kernel function

$$K^{b}(\underline{x} - \underline{m}) = \exp\left(-\frac{1}{2}\frac{(\underline{x} - \underline{m})^{T}(\underline{x} - \underline{m})}{b^{2}}\right)$$

with one-dimensional parameter b for the width.

Based on the above general definition of the kernel distance for distributions, we can define the kernel distance for multitarget states, i.e., a set of single target states, by interpreting the multi-target state as a Dirac mixture distribution.

Definition 2 (Kernel Distance for Multi-Target States). The kernel distance between two multi-target states χ = $[\underline{x}_1^T, \dots, \underline{x}_N^T]^T$ and $\underline{\nu} = [\underline{y}_1^T, \dots, \underline{y}_n^T]^T$ is defined as the kernel distance between the two Dirac distributions $f_{\underline{\chi}}(\underline{x}) :=$ $\sum_i \delta(\underline{x} - \underline{x}_i)$ and $f_{\underline{\nu}}(\underline{x}) := \sum_i \delta(\underline{x} - \underline{y}_i)$, i.e.,

$$d_{\text{Kernel}}(\underline{\chi},\underline{\nu})^2 := ||F_{\underline{\chi}} - F_{\underline{\nu}}||_{L^2}^2 \quad , \tag{6}$$

where $F_{\underline{\chi}}$ and $F_{\underline{\nu}}$ denote the *kernel densities* of $f_{\underline{\chi}}(\underline{x})$ and $f_{\underline{\nu}}(\underline{x})$ after a convolution with a kernel function.

Remark 2. The kernel distance between the two multi-target state in Definition 2 can be written as

$$d_{\text{Kernel}}(\underline{\chi},\underline{\nu})^{2} = \text{const} \cdot \left(\sum_{i}\sum_{j}K^{\sqrt{2}b}(\underline{x}_{i}-\underline{x}_{j}) - 2\sum_{i}\sum_{j}K^{\sqrt{2}b}(\underline{x}_{i}-\underline{y}_{j}) + \sum_{i}\sum_{j}K^{\sqrt{2}b}(\underline{y}_{i}-\underline{y}_{j})\right) , \quad (7)$$

The kernel distance has an intuitive meaning for multitarget states. Essentially, the kernel is placed at each single target state and then the L^2 distance of the resulting functions is computed.

V. MINIMUM MEAN KERNEL DISTANCE (MMKD) ESTIMATE

Based on the kernel distance, we can define the Mean Kernel Distance to a point estimate.

Remark 4. For the sake of simplicity, we do not explicitly PROOF. state that the densities are conditioned on the data \mathcal{Y} , i.e., we use $p(\underline{\chi})$ for $p(\underline{\chi}|\mathcal{Y})$ F

Definition 3 (MKD). The Mean Kernel Distance (MKD) to a point estimate $\underline{\hat{\chi}}$ and the density $p(\underline{\chi})$ is defined as

$$\mathbf{MKD}(\underline{\hat{\chi}}) := \mathbf{E} \left\{ d_{\mathrm{Kernel}}^2(\underline{\hat{\chi}}, \underline{\chi}) \right\} \quad . \tag{8}$$

Definition 4 (MMKD). The Minimum Mean Kernel Distance (MMKD) estimate for $p(\underline{\chi})$ is given by

$$\underline{\hat{\chi}}^{\mathrm{MMKD}} := \arg \ \min_{\underline{\hat{\chi}}} \mathrm{E} \big\{ d^2_{\mathrm{Kernel}}(\underline{\hat{\chi}}, \underline{\chi}) \big\}$$

estimates (because the order does not matter). Hence, there distance. This highlights an interesting connection between are N! equal MMKD estimates.

Note that these definitions are analogous to the Mean 7 OSPA (MOSPA) [8] and Minimum Mean OSPA (MMOSPA) estimate [8]. For well-separated targets, the MMKD estimate coincides with the MMSE estimate. We argue that the kernel width has an influence on the resulting point estimate. In case $b \to \infty$, each $\underline{\hat{\chi}} \in \mathbb{R}^{N \times n}$ is a minimum, and when $b \to 0$, the single target estimates will be located at the maximum of the PHD (see the next section).

Discussion: A main benefit of the kernel distance is that it can be computed by means of adding kernels. As a consequence, the mean kernel distance to a point estimate (8) and its derivative can be calculated in closed form. We will show that it is no problem to extract point estimates for ten targets with respect to the kernel distance in Section IX. Experiments indicate that MMKD estimates can serve as good approximation for MMOSPA estimates. The MMKD estimate can be extracted from the corresponding PHD (see the next section). Hence, the MMKD estimate offers a theoretical well-grounded way for extracting point estimates from a PHD.

Example 2. Fig. 2 compares the MMOSPA estimate with the MMKD estimate for kernel widths 0.5 and 1. The MMOSPA estimate [8], [9], [10] was computed using an exponent of 2 and no cut-off value. Note again that there are two MMOSPA and MMKD estimates as the target states can be switched. It can be seen that the MMKD estimate is close to the MMOSPA estimate for both kernel widths. Furthermore, the influence of the kernel width is not significant.

VI. MMKD ESTIMATE FOR A PHD

(MMKD) estimate for posterior probability density $p(\chi)$ can density for stacked single target states (1) is given, first be computed by considering the corresponding PHD. In order to prove this, we first show that the expected kernel density (2). Then the MMKD estimate can be found by solving equals the kernel density of the PHD.

Theorem 1. For a multi-target state vector χ = $[\underline{x}_1^T, \dots, \underline{x}_N^T]^T$, where $\underline{x}_i \in \mathbb{R}^n$ with probability density $p(\underline{\chi})$ and corresponding (uncertain) Dirac density $f_{\underline{\chi}}(\underline{x}) =$ $\sum_{i} \delta(\underline{x} - \underline{x}_{i})$, the following holds

$$\mathbf{E}\big\{F_{\underline{\chi}}(\cdot)\big\} = F_{D_{\underline{\chi}}}(\cdot)$$

$$\begin{split} \mathbb{E}\{F_{\underline{x}}(\underline{s})\} &= \int F_{\underline{x}}(\underline{s})p(\underline{x})d\underline{x} \\ &= \int \int \sum_{i} \delta(\underline{x}^{*} - \underline{x}_{i}) \cdot K^{b}(\underline{x}^{*} - \underline{s}) \ d\underline{x}^{*} \ p(\underline{x})d\underline{x} \\ &= \int \int \sum_{i} \delta(\underline{x}^{*} - \underline{x}_{i}) \ p(\underline{x})d\underline{x}K^{b}(\underline{x}^{*} - \underline{s}) \ d\underline{x}^{*} \\ &= \int D_{\underline{x}}(\underline{s})K^{b}(\underline{x}^{*} - \underline{s}) \ d\underline{x}^{*} \ = F_{D_{\underline{x}}}(\underline{s}) \end{split}$$

Based on the above theorem, we can show that extracting the point estimate corresponds to finding the optimal approx-*Remark* 5. All permutations of $\hat{\chi}^{\text{MMKD}}$ are also MMKD imation of the PHD with N Diracs according to the kernel probability density approximation and point estimates.

Theorem 2. For a multi-target state random vector
$$\underline{\chi} = \underline{x}_1^T, \dots, \underline{x}_N^T \Big|^T$$
, where $\underline{x}_i \in \mathbb{R}^n$ with probability density $p(\underline{x})$
$$\underline{\hat{\chi}}^{\text{MMKD}} = \arg\min_{\hat{\underline{\chi}}} d_{\text{Kernel}}(f_{\underline{\hat{\chi}}}, D_{\underline{\chi}}) .$$
(9)

PROOF. Per definition for all $\hat{\underline{\chi}}$, we have

$$\begin{split} \mathbf{E} \Big\{ d_{\mathsf{Kernel}}(\underline{\hat{\chi}}, \underline{\chi}) \Big\} \\ &= \int \int \Big(F_{\underline{\hat{\chi}}}(\underline{m}) - F_{\underline{\chi}}(\underline{m}) \Big)^2 \, \mathrm{d}\underline{m} \cdot p(\underline{\chi}) \, \mathrm{d}\underline{\chi} \\ &\int \int \Big(F_{\underline{\hat{\chi}}}(\underline{m}) \Big)^2 - 2 \cdot F_{\underline{\chi}}(\underline{m}) \cdot F_{\underline{\hat{\chi}}}(\underline{m}) \\ &+ F_{\underline{\chi}}(\underline{m})^2 \, \mathrm{d}\underline{m} \cdot p(\underline{\chi}) \, \mathrm{d}\underline{\chi} \end{split}$$

The outer integral can be switched with the inner one and terms independent of $\hat{\chi}$ can be summarized in a factor c_1

$$\int F_{\underline{\hat{\chi}}}(\underline{m})^2 - 2 \cdot \mathrm{E} \left\{ F_{\underline{\chi}}(\underline{m}) \right\} \cdot F_{\underline{\hat{\chi}}}(\underline{m}) \mathrm{d}\underline{m} + c_1$$

A factorization then yields the desired term

$$\int \left(F_{\underline{\hat{\chi}}}(\underline{m}) - \mathbf{E} \{ F_{\underline{\chi}}(\underline{m}) \} \right)^2 + c - \mathbf{E} \{ F_{\underline{\chi}}(\underline{m}) \} d\underline{m}$$

= $d_{\text{Kernel}}(f_{\hat{\chi}}, D_{\underline{\chi}}) + c_2$,

where c_2 is a constant independent of $\hat{\chi}$.

VII. COMPUTING THE MMKD ESTIMATE

Based on Theorem 2, we can define an optimization A main result is that the Minimum Mean Kernel Distance problem for finding the MMKD estimate. If a probability the corresponding PHD has to be computed according to the minimization problem specified in Equation (9). It is important to note that there are closed-form expressions for evaluating the kernel distance from $f_{\hat{\chi}}$ to the PHD D_{χ} given by $d_{\text{Kernel}}(f_{\hat{\chi}}, F_{D_{\chi}})$ in case the PHD is given by a Gaussian mixture. The reason is that, if the PHD is Gaussian mixture $F_{D_{\gamma}}$ is a Gaussian mixture as well and explicit formulas for computing the kernel distance between two Gaussian mixtures are for example given in [18], [19]. It is even possible to

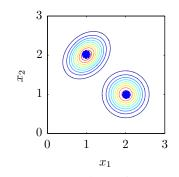


Fig. 3: MMLCD estimate for Example 1.

calculate the derivative of $d_{\text{Kernel}}(f_{\hat{\chi}}, D_{\chi})$ with respect to $\hat{\chi}$, which is very useful for many optimization algorithms such as Newton methods [19].

VIII. A GENERALIZATION OF THE KERNEL DISTANCE -THE LCD DISTANCE

The kernel distance requires to specify a kernel width. In order to overcome this issue, we propose to use a generalization of the kernel distance, the so-called *Localized Cumulative* Distribution (LCD), which was introduced [20] for the sake of comparing multivariate probability densities. The basic idea are available. is to use all kernel widths and not only one specific width. Hence, the kernel density (5) now also depends on both the kernel width and kernel center [20], [19].

Definition 5. For a density $f(\underline{x})$, the LCD [20] is defined as the function $F(.,.): \mathbb{R}^n \times \mathbb{R}_+ \to [0,1]$ with

$$F^{\text{LCD}}(\underline{m},\underline{b}) = \int_{\mathbb{R}^n} f(\underline{x}) K^b(\underline{x} - \underline{m}) \,\mathrm{d}\underline{x} \quad , \qquad (10)$$

where $K^{b}(\underline{x} - \underline{m})$ is a suitable kernel with location \underline{m} and width $b \in \mathbb{R}_+$.

Based on the LCD, we can define a distance measure on densities using weighted L^2 distance of two LCDs.

Definition 6 (Modified Cramér-von Mises Distance [20]). The distance $d_{\text{LCD}}(f_1, f_2)$ between two densities f_1 and f_2 is defined by means of their LCDs $F_1^{\text{LCD}}(\underline{m}, b)$ and $F_2^{\text{LCD}}(\underline{m}, b)$ as [20]

$$d_{\rm LCD}(f_1, f_2)^2 := ||F_1^{\rm LCD} - F_2^{\rm LCD}||_{L^2(w)}^2 = \int_{\mathbb{R}_+} w(b) \int_{\mathbb{R}^n} \left(F_1^{\rm LCD}(\underline{m}, b) - F_2^{\rm LCD}(\underline{m}, b) \right)^2 \,\mathrm{d}\underline{m} \,\mathrm{d}b ,$$
(11)

where $w(b) : \mathbb{R}_+ \to [0,1]$ is a suitable weighting function.

A suitable weighting function is employed for decreasing

of Theorem 2 and Theorem 1 for the LCD distance can also be proven. Hence, the MMLCD estimate can be obtained by approximating the PHD with a Dirac mixture according to the LCD distance. A very intuitive distance measure for multitarget states is obtained if the weighting factor w(b) in (11) is chosen to be $\frac{1}{hN}$.

Definition 7 (LCD Distance for multi-target states). The LCD distance between two multi-target states $\underline{\chi} = \left[\underline{x}_1^T, \dots, \underline{x}_N^T\right]^T$ and $\underline{\nu} = [\underline{y}_1^T, \dots, \underline{y}_n^T]^T$

$$d_{\text{LCD}}(\underline{\chi}, \underline{\nu})^2 := -\left(\sum_i \sum_j \|\underline{x}_i - \underline{x}_j\| - 2\sum_i \sum_j \|\underline{x}_i - \underline{y}_j\| + \sum_i \sum_j \|\underline{y}_i - \underline{y}_j\|\right). \quad (12)$$

The main benefit of this distance measure is that it does not depend on a kernel width and does not contain any minimization over permutations. However, there are no closed form expressions for calculating the LCD distance between a Dirac mixture density and an arbitrary Gaussian mixtures, i.e., for Equation (6). Nevertheless, (6) can be calculated in closed form for Dirac mixture densities [19] and also the derivates

Example 3. Fig. 3 shows the MMLCD estimate for Example 1. It can be seen that the MMKD estimate is close to the MMOSPA and MMKD estimates in Fig. 2.

IX. EVALUATION

For the purpose of evaluation, we use a Multiple Hypotheses Tracker (MHT) for tracking multiple targets based on noisy position measurements. The single target motion is modeled with a constant velocity model (variance of the system noise: diag([0.076, 0.076])) and Cartesian position measurements corrupted with additive Gaussian noise with variance diag([0.5, 0.5]) are obtained. The MHT tracker maintains a Gaussian mixture density for the stacked single target states (1). The methods for extracting point estimates are only used for displaying the tracks.

Scenario 1: Ten Targets: This scenario demonstrates that the MMKD estimates and MMLCD estimates are suitable for a large number of targets, i.e. ten targets. Fig. 4 shows the tracks of ten targets plus the position measurements received from the targets. The plotted point estimates for the target positions in Fig. 7b are the MMSE estimates. Exactly the same probability densities were used for extracting MMLCD estimates in Fig. 7b. It can be seen that the MMLCD estimates do not suffer from coalescence, and the quality of the track output is significantly improved.

Scenario 2: Two Targets: In this scenario, we comthe influence of large kernel widths [20]. The LCD distance on pare the MMSE estimate with the MMOSPA, MMKD, and sets is defined in the same way as (2) by interpreting the sets MMLCD estimate extracted from the same Gaussian mixture as Dirac densities. The LCD has an intuitive interpretation as for (1). Fig. 5a depicts the estimation results of a MHT a distance measure on sets: Two sets are similar if a particular tracker for two targets. The plotted point estimates for the region (specified by the kernel) contains a similar number of target positions are the MMSE estimates. In this scenario, points. This is a generalization of a kernel distance [16] as a the targets are closely-spaced such that the track estimates usual kernel distance is obtained if the weighting function is a collapse into one position. In Fig. 5d, Fig. 5c, and Fig. 5c the point mass. The Minimum Mean LCD estimate (MMLCD) is same run is plotted, however, now the MMOSPA, MMKD and defined in analogy to Definition 2. Note that proper versions MMLCD estimates are used. We can see that all three prevent

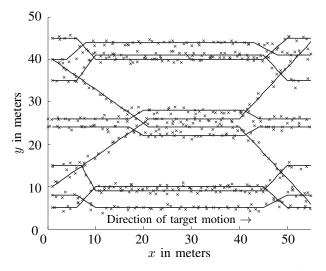


Fig. 4: Example tracks and measurements (crosses) for 10 targets. The targets move from left to right.

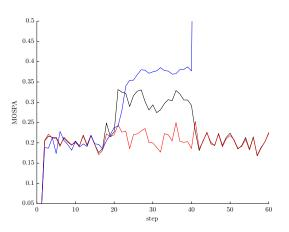


Fig. 6: Mean OSPA distance from ground truth to MMOSPA (red), MMLCD (black), and MMSE (blue) estimate. Due to track coalescence, the MOSPA error of the MMSE estimate significantly inreases after time step 40.

the tracks from coalescing and they yield comparable position estimates. However, small differences can be seen when the targets are close to each other. This impression is emphasized the Fig. 6 that shows the Mean OSPA distance of the true target position to the point estimates (MMOSPA, MMLCD and MMSE). Of course, the MMOSPA estimate gives the lowest Mean OSPA distance. However, the MMLCD estimate is close to the MMOSPA estimate. The Mean OSPA error of the MMSE estimate increases due to track coalescence. Note that the MMLCD estimate would be the best when evaluated with the Mean LCD distance, and the MMSE estimate would be the best when evaluated with Mean Squared Error (MSE).

X. CONCLUSIONS

As MMSE estimation implicitly considers target labels, track coalescence may occur when tracking multiple closelyspaced targets. In order overcome this issue, a distance measure that does not incorporate the target labels can be used. In this work, we have shown that the kernel distance is an intuitive and computationally attractive distance measure

for extracting unlabeled point estimates. Furthermore, it also provides a systematic, theoretically well-grounded approach for extracting point estimates from PHDs. Future work consists of calculating the uncertainty for the point estimate and the incorporation of labels.

REFERENCES

- Y. Bar-Shalom, T. Kirubarajan, and X.-R. Li, *Estimation with Applications to Tracking and Navigation*. New York, NY, USA: John Wiley & Sons, Inc., 2002.
- [2] D. F. Crouse, P. Willett, and Y. Bar-Shalom, "Developing a Real-Time Track Display That Operators Do Not Hate," *IEEE Transactions on Signal Processing*, vol. 59, no. 7, pp. 3441–3447, July 2011.
- [3] S. Blackman, "Multiple Hypothesis Tracking for Multiple Target Tracking," *IEEE Aerospace and Electronic Systems Magazine*, vol. 19, no. 1, pp. 5 –18, January 2004.
- [4] H. Blom, E. Bloem, Y. Boers, and H. Driessen, "Tracking Closely Spaced Targets: Bayes Outperformed by an Approximation?" in *Proceedings of the 11th International Conference on Information Fusion* (Fusion 2008), June 2008.
- [5] Y. Boers, E. Sviestins, and H. Driessen, "Mixed Labelling in Multitarget Particle Filtering," *IEEE Transactions on Aerospace and Electronic Systems*, vol. 46, no. 2, pp. 792–802, 2010.
- [6] J. Vermaak, S. Godsill, and P. Perez, "Monte Carlo Filtering for Multi Target Tracking and Data Association," *IEEE Transactions on Aerospace and Electronic Systems*, vol. 41, no. 1, pp. 309–332, January 2005.
- [7] B.-N. Vo and W.-K. Ma, "The Gaussian Mixture Probability Hypothesis Density Filter," *IEEE Transactions on Signal Processing*, vol. 54, no. 11, pp. 4091 –4104, Nov. 2006.
- [8] M. Guerriero, L. Svensson, D. Svensson, and P. Willett, "Shooting Two Birds with Two Bullets: How to Find Minimum Mean OSPA Estimates," *Proceedings of the 13th International Conference on Information Fusion (Fusion 2010)*, 2010.
- [9] D. F. Crouse, P. Willett, L. Svensson, D. Svensson, and M. Guerriero, "The Set MHT," in *Proceedings of the 14th International Conference* on Information Fusion (FUSION), Chicago, IL, USA, July 2011.
- [10] D. F. Crouse, P. Willett, M. Guerriero, and L. Svensson, "An Approximate Minimum MOSPA estimator," in *IEEE International Conference* on Acoustics, Speech and Signal Processing (ICASSP), May 2011, pp. 3644–3647.
- [11] M. Baum, P. Willett, and U. D. Hanebeck, "Calculating Some Exact MMOSPA Estimates for Particle Distributions," in *Proceedings of the* 15th International Conference on Information Fusion (Fusion 2012), Singapore, Jul. 2012.
- [12] D. Schuhmacher, B.-T. Vo, and B.-N. Vo, "A Consistent Metric for Performance Evaluation of Multi-Object Filters," *IEEE Transactions on Signal Processing*, vol. 56, no. 8, pp. 3447 –3457, 2008.
 [13] M. Baum and U. D. Hanebeck, "Using Symmetric State Transforma-
- [13] M. Baum and U. D. Hanebeck, "Using Symmetric State Transformations for Multi-Target Tracking," in *Proceedings of the 14th International Conference on Information Fusion (Fusion 2011)*, Chicago, Illinois, USA, Jul. 2011.
- [14] M. Tobias and A. Lanterman, "Techniques for Birth-Particle Placement in the Probability Hypothesis Density Particle Filter Applied to Passive Radar," *IET Radar, Sonar & Navigation*, vol. 2, no. 5, pp. 351–365, 2008.
- [15] D. Clark and J. Bell, "Multi-Target State Estimation and Track Continuity for the Particle PHD Filter," *IEEE Transactions on Aerospace* and Electronic Systems, vol. 43, no. 4, pp. 1441–1453, October 2007.
- [16] J. M. Phillips and S. Venkatasubramanian, "A Gentle Introduction to the Kernel Distance," *CoRR*, vol. abs/1103.1625, 2011.
- [17] S. C. Joshi, R. V. Kommaraju, J. M. Phillips, and S. Venkatasubramanian, "Matching Shapes Using the Current Distance," *CoRR*, vol. abs/1001.0591, 2010.
- [18] B. Jian and B. Vemuri, "Robust point set registration using gaussian mixture models," *Pattern Analysis and Machine Intelligence, IEEE Transactions on*, vol. 33, no. 8, pp. 1633 –1645, aug. 2011.
- [19] H. Eberhardt, V. Klumpp, and U. D. Hanebeck, "Optimal Dirac Approximation by Exploiting Independencies," in *Proceedings of the 2010 American Control Conference (ACC 2010)*, Baltimore, Maryland, USA, Jun. 2010.
- [20] U. D. Hanebeck and V. Klumpp, "Localized Cumulative Distributions and a Multivariate Generalization of the Cramér-von Mises Distance," in *Proceedings of the 2008 IEEE International Conference on Multisensor Fusion and Integration for Intelligent Systems (MFI 2008)*, Seoul, Republic of Korea, Aug. 2008, pp. 33–39.

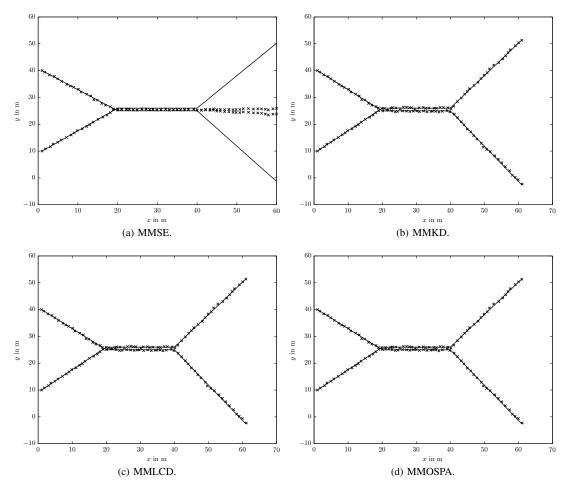


Fig. 5: Two targets: Comparison of MMSE, MMKD, MMLCD, and MMOSPA estimates (point estimates are plottet as crosses).

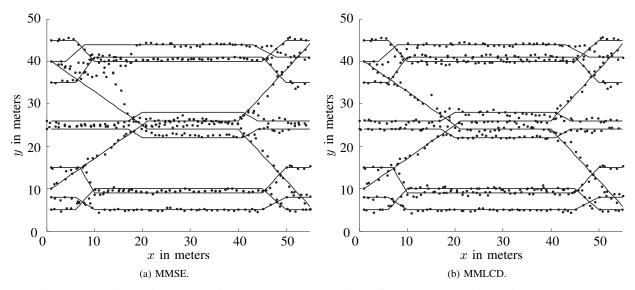


Fig. 7: Comparison of MMSE estimate and MMLCD estimate for ten targets (point estimates are plottet as dots).